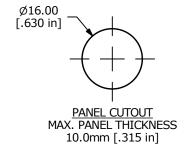
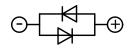
## SHEET 1 OF 1





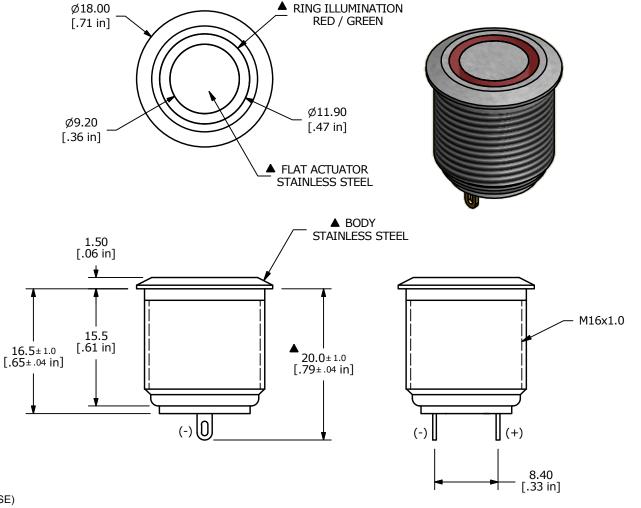
▲ LAMP INDICATOR CONTACT CONFIGURATION

## NOTE:

- 1. ALL DIMENSIONS IN MM [INCH]
- 2. GENERAL TOLERANCE: X.X = ±0.4

 $X.XX = \pm 0.25$ 

- 3. OPERATING TEMP.: -20°C to 55°C
- 4. A DENOTES CRITICAL PARAMETER.
- ▲ 5. ILLUMINATION COLOR: RED (FORWARD), GREEN (REVERSE)
- ▲ 6. ILLUMINATION BASE RATING: 1.8V (FORWARD), 2.8V (REVERSE)
- ▲ 7. HARDWARE SUPPLIED: O-RING AND HEXNUT (NOT SHOWN)
  - 8. 2002/95/EC (ROHS) COMPLIANT



A 21992		RELEASE FOR PRODUCTION	9/21/15	MW		
REV	REV PCR NO DESCRIPTION		DATE	BY		
THE INFORMATION CONTAINED IN THIS DOCUMENT IS PROPRIETARY						

TO E-SWITCH AND IS NOT TO BE COPIED OR TRANSFERRED

€ E+SWITCH*								
TITLE PV6F2PXSS-3G1								
SCALE 2:1	DATE 9/21/2015	DR <b>MW</b>	DWG 52-PV6F2PXSS3G1	REV <b>A</b>				