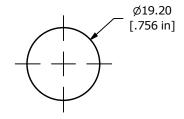
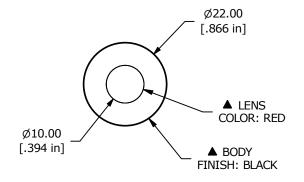
SHEET 1 OF 1



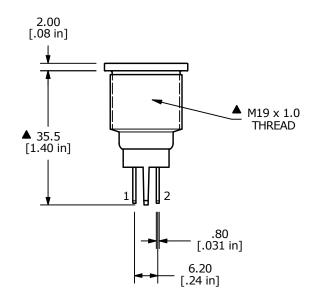
RECOMMENDED PANEL MOUNTING 1-10mm THICKNESS

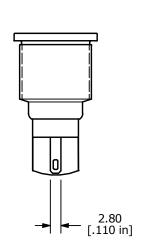






LED SCHEMATIC





NOTE:

- 1. ALL DIMENSIONS IN MM [INCH]
- 2. GENERAL TOLERANCE: $X.X = \pm 0.4$

 $X.XX = \pm 0.25$

- 3. TERMINAL NUMBERS FOR REF ONLY
- 4. OPERATING TEMP: -25°C to 55°C
- 5. CURRENT RATING: 2mA-20mA
- ▲ 6. LAMP VOLTAGE: 12V
 - 7. IP RATING: IP67
 - 8. ▲ DENOTES CRITICAL PARAMETER.
 - 9. HARDWARE SUPPLIED: O-RING AND HEXNUT

Α	24481	Release	9/15/20	MW
REV	PCR NO	CR NO DESCRIPTION		BY

DESCRIPTION	DATE	BY			
THE INFORMATION CONTAINED IN THIS DOCUMENT IS PROPRIETARY					

	E+SWITCH°									
TITLE PVL19FL114										
	SCALE 1:1	DATE 9/15/2020	DR MW	DWG 52-PVL19FL114	REV A					